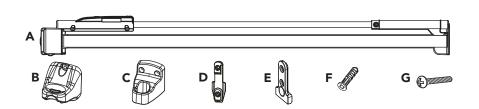
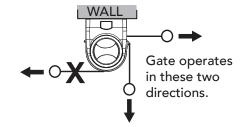
For openings 0-55"/0-140 cm

MODEL RETRACTABLE GATE (RETG)

GATE IS RECOMMENDED FOR CHILDREN AGES 6 MONTHS TO AGE 24 MONTHS. FOR INDOOR USE.





В

to mark mounting

bracket

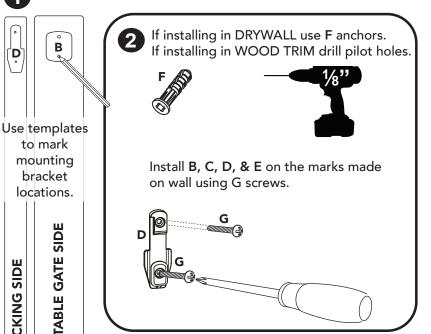
locations.

SIDI

RETRACTABLE GATE

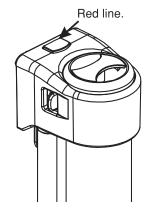
LOCKING SIDE

ASSEMBLY INSTRUCTIONS



Install gate by inserting DOWN over parts D (top) and E (bottom/floor) until a click is heard seating gate. **FLOOR** If installing at TOP OF STAIRS, install at least 6 inches from the stair.

NOTE: After installing gate on wall, the bottom of gate will be completely flat on the floor. The red line on top of gate will not be seen if this gate is correctly attached to the wall hooks.





CARDINAL G. SAFETY PRODUCTS FOR CHILDREN, P.

(770) 252-4200 Toll Free (800) 318-3380 www.cardinalgates.com



FLOOR

C

Children have died or been seriously injured when gates are not securely installed.

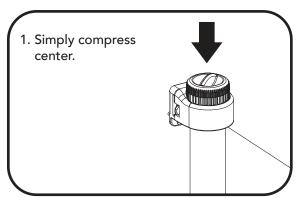
 ALWAYS install and use gates as directed using all required parts. STOP using when a child can climb over or dislodge the gate

 Use only with the latching mechanism securely engaged. NEVER use to keep child away from pool.

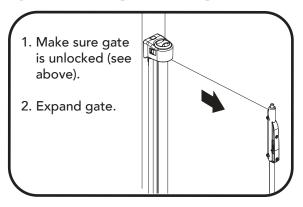
UNLOCKING THE GATE

1. Push forward (toward wall) on locking tab. 2. Lift center until red is shown.

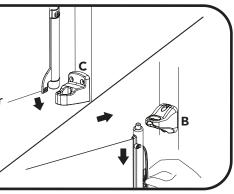
LOCKING THE GATE



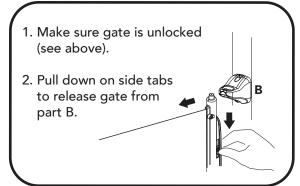
OPENING THE GATE



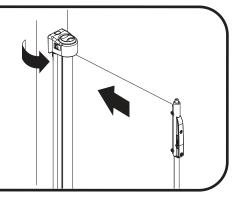
- 1. Seat bottom of gate into part C.
- 2. Pull down on side tabs to lower upper locking pin and push under part B. Release to lock in place.



CLOSING THE GATE



1. Lift gate out of part C and gate will retract back into housing.



GATE WARRANTY

Your Cardinal Gate is warranted to be free of manufacturing defects for a period of one year from the date of purchase when used in homes, and according to manufacturers instructions. When used commercially, such as day care centers, the warranty is 90 days.

CARDINAL GATES, INC. will either repair or replace, at our option, any parts necessary to correct defects in material or workmanship during the warranty period. The warranty disclaims liabilty for incidental, special and consequential damages of any nature.

TO EXERCISE WARRANTY:

Ship your gate in a protective carton, freight prepaid to:
CARDINAL GATES, INC.
79 Amlajack Way
Newnan, GA 30265

YOU MUST INCLUDE THE FOLLOWING:

- 1. Proof of purchase (store receipt, etc.).
- 2. Brief note describing problem with gate.
- 3. Full return address along with phone number.

GATE CARE

At CARDINAL GATES, INC., we design what we believe to be the very best, and most user friendly gates available. Our gates are built to last many years with proper use and care. Here are a few suggestions...

- Close gates gently to prevent damage to latch mechanism.
- When closing, be sure safety bracket on gate frame engages as depicted in instructions.
- For safety, always close gate when not in use. Children should not be allowed to swing on an open gate as this can damage gate.

CARDINAL GATES, INC., offers many accessories such as extensions, stair kits, and other safety products. Check with your dealer or call CARDINAL GATES, INC. at 1-800-318-3380.