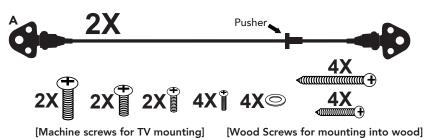
ANTI TIP CABLE STRAPS

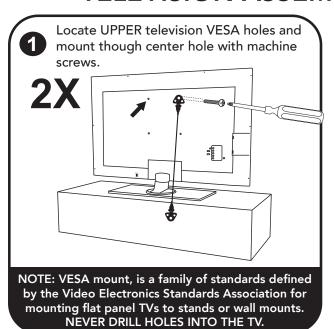
FOR SECURING HEAVY FURNITURE AND TELEVISIONS TO KEEP FROM TIPPING AND FALLING.

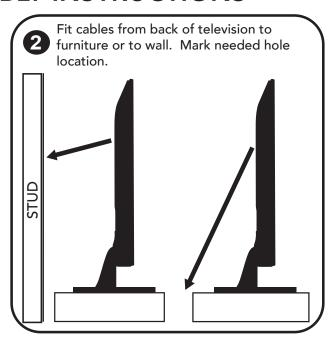


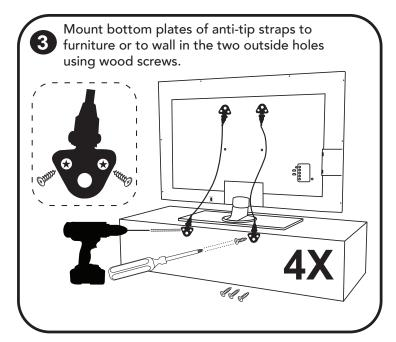


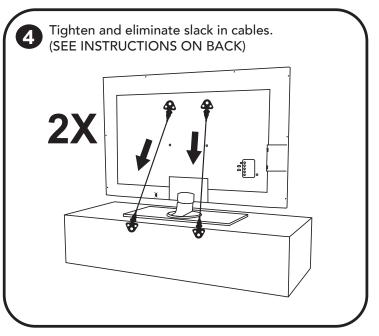
TELEVISION ASSEMBLY INSTRUCTIONS

Never place TVs on an unstable stand. Stands that are not stable should have an additional set of straps to secure the stand to the wall. When anchoring to the wall, the center of a wall stud is where the plates should be mounted. Always drill a pilot hole before using wood screws.



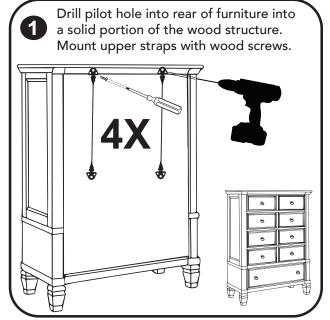


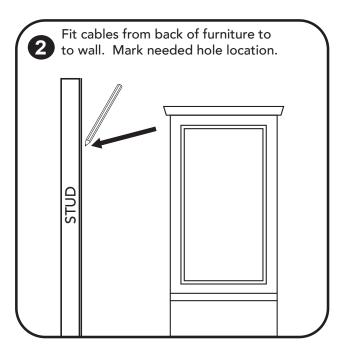




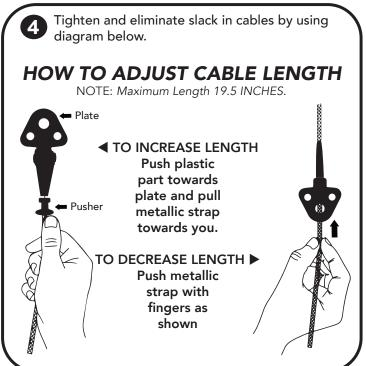
FURNITURE ASSEMBLY INSTRUCTIONS

When anchoring to the wall, the center of a wall stud is where the plates should be mounted. Always drill a pilot hole before using wood screws.





Mount bottom plates of anti-tip straps to to wall in the two outside holes, first drilling pilot holes and then using wood screws.





(770) 252-4200 Toll Free (800) 318-3380 www.cardinalgates.com